DSCL23



4 to 20mA Isolators with DC Supply - DIN or Panel Mount

Description

Each DSCL23 loop powered isolator provides 1 or 2 channels of analog signal protection by electrically isolating its input from output for any DC process signal in the range 4-20mA. The DSCL23 feeds isolated DC power to the field transmitter and returns a fully isolated 4-20mA analog signal (see Figure 1).

The input signal is chopped by a proprietary DC chopper circuit, isolation is provided by transformer coupling, a proprietary technique is used to suppress transmission of common mode spikes or surges, and the output signal from the secondary of the transformer is reconstructed to the original input signal.

Features

- Feeds DC Power to 4 to 20mA Transmitter. Isolates Loop
- Simplified Wiring for Quick Install and Signal Protection
- DIN Rail or Panel Mountable
- Narrow DIN Package, Mounts up to 27 Devices into a 19" Rack Space
- No Recalibration or Maintenance Required
- 2300Vrms Transformer Isolation
- Prevents Ground-Loop Problems
- Prevents the Transfer of Interference Voltages and Currents
- High Accuracy Over Full Span
- CE Compliant

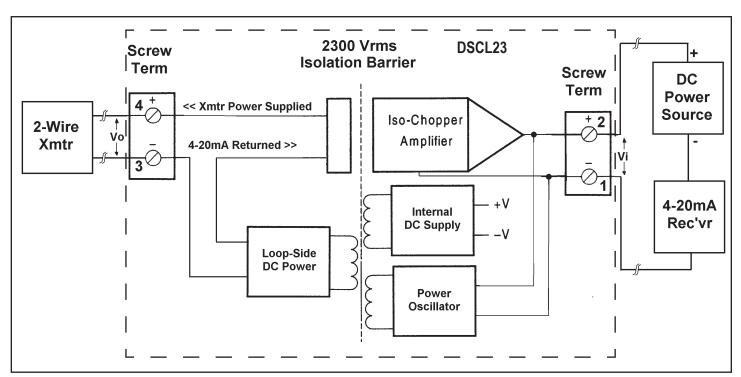


Figure 1: DSCL23-01 Blok Diagram, Single Channel Model

DSCL



Specifications Typical* at T_A = +25°C and +24VDC power

Module	DSCL23-01	DSCL23-02
Input Range ⁽¹⁾ from Xmtr CMV Input to Output Accuracy Linearity Stability Overshoot	4-20mA 2300Vrms, 1 Minute ±0.1% Span Typical ±0.2% Span Max Included in Accuracy <50ppm/°C <20μA (Typical 5μΑ)	* * * * * *
Output Range ⁽²⁾ to System Bandwidth, –3dB CMR (50Hz or 60Hz) NMR Response Time Output Noise	4-20mA (50mA max) 200Hz 80dB 20dB per Decade above 200Hz 2ms, to 90% Span 2 0mV p-p (Typical § mV p-p) (120 kHz)	* * * * * *
DC Power Source, Vi(2)	12-30VDC (24V nom)	*
Xmtr. Power Supplied, Vo ⁽¹⁾		*
Environmental Housing Material Operating Temp. Range Storage Temp. Range Shock Test Relative Humidity Emissions Immunity	Weight Approx. 100g Lexan 940 (UL 94 V-O) -25°C to +55°C -40°C to +70°C 50g (10 Shocks, 3 Axis) 0 to 75% Noncondensing EN50081-2 (Radiated, Conducted) EN50082-2 (ESD, RF, EFT)	Weight Approx. 200g * * * * * * * * * *

Dimensional and Wiring Information

The DSCL23 DIN mount package accepts EN50022 (35 x 7.5) type rails; Dataforth PN SCMXRAIL1-xx. Both DSCL models may be adapted for screw mounting to wall or panel.

Multiple DSCL23 modules may be mounted next to each other without affecting input or output signals. The compact and narrow 17.5mm housing allows for up to 27 devices in a 19" rack space. The DSCL23 may be mounted in any position.

Screw terminals with wire protection clamps sized for 2 x 0.75mm² or 1 x 2.5mm² wires. The DSCL23 requires no maintenance.

Ordering Information

Model	Channels	Input Range	Output Range	Figure
DSCL23-01	1	4-20mA	4-20mA	2 3
DSCL23-02	2	4-20mA	4-20mA	

^{*}Contact factory or your local Dataforth sales office for maximum values.

^{*} Same specification as DSCL23-01

⁽¹⁾ At connection between isolator and 2-Wire Transmitter.

⁽²⁾ At connection between isolator and Power Supply



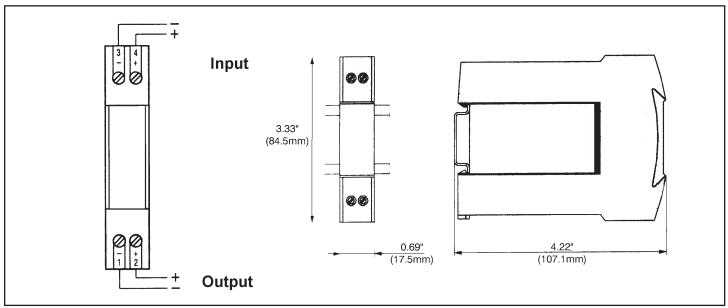


Figure 2: DSCL23-01 Wiring and Dimens ons

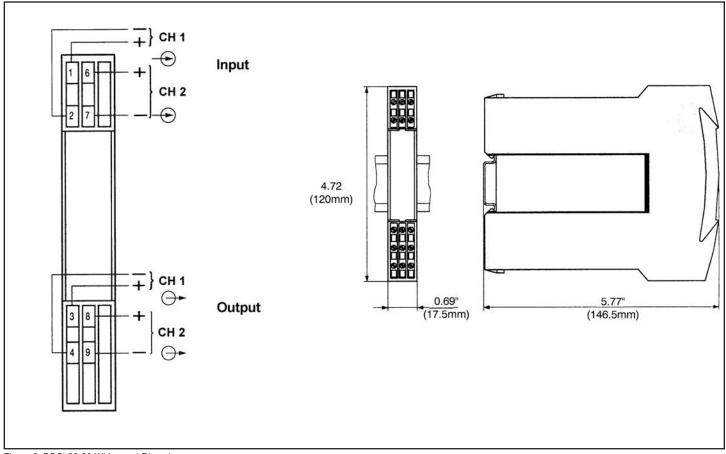


Figure 3: DSCL23-02 Wiring and Dimens ons