

# SCM5B38

# Strain Gage Input Modules, Narrow Bandwidth

## **Description**

Each SCM5B38 Strain Gage input module provides a single channel of strain gage input which is filtered, isolated, amplified, and converted to a high-level analog voltage output (Figure 1). This voltage output is logic switch controlled, which allows these modules to share a common analog bus without the requirement of external multiplexers.

The SCM5B modules are designed with a completely isolated computer side circuit which can be floated to  $\pm 50$ V from Power Common, pin 16. This complete isolation means that no connection is required between I/O Common and Power Common for proper operation of the output switch. If desired, the output switch can be turned on continuously by simply connecting pin 22, the Read-Enable pin, to I/O Common, pin 19.

The SCM5B38 can interface to full-bridge or half-bridge transducers with a nominal resistance of  $100\Omega$  to  $10k\Omega$ . A matched pair of bridge-completion resistors (to  $\pm 1 \text{mV}$  at  $\pm 10 \text{V}$  excitation) allows use of low cost half-bridge or quarter-bridge transducers (Figures 2, 3, 4).

Strain gage excitation is provided from the module by a very stable 10V or 3.333V source. The excitation supply is fully isolated, allowing the amplifier inputs to operate over the full range of the excitation voltage. This feature offers significant flexibility in real world applications. Full scale sensitivities of 2mV/V, 3mV/V or 10mV/V are offered as standard. With 10V excitation, this results in  $\pm 20\text{mV}$ ,  $\pm 30\text{mV}$  or  $\pm 100\text{mV}$  full scale input range producing  $\pm 5\text{V}$  full scale output.

After initial field side filtering the input signal is chopped by a proprietary chopper circuit. Isolation is provided by transformer coupling, again using a proprietary technique to suppress transmission of common mode spikes or surges. The module is powered from +5VDC, ±5%

### **Features**

- Interfaces to  $100\Omega$  Thru  $10k\Omega$ , Full-Bridge, Half-Bridge, or Quarter-Bridge Strain Gages
- High-Level Voltage Output
- 1500Vrms Transformer Isolation
- ANSI/IEEE C37.90.1 Transient Protection
- Input Protected to 240VAC Continuous
- Fully Isolated Excitation Supply
- 160dB CMR
- 95dB NMR at 60Hz. 90dB at 50Hz
- 4Hz Signal Bandwidth
- ±0.03% Accuracy
- ±0.01% Linearity
- ±1µV/°C Drift
- CSA C/US Certified
- · CE and ATEX Compliant
- Mix and Match SCM5B Types on Backpanel

Special input circuits on the SCM5B38 module provide protection of the signal inputs and the isolated excitation supply up to 240VAC.

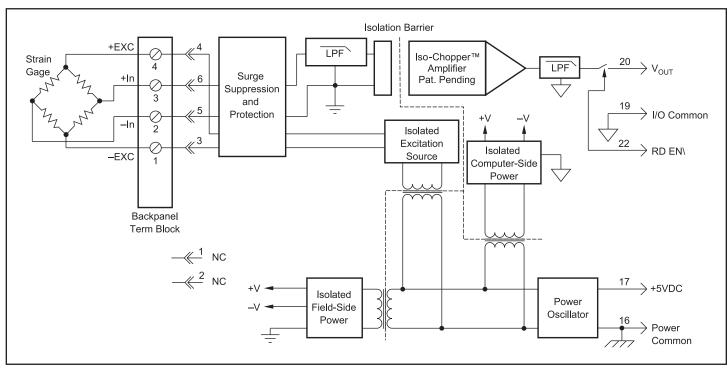


Figure 1: SCM5B38 Blok Diagram

# **Specifications** Typical\* at T<sub>A</sub> = +25°C and +5VDC power

**DATAFORTH®** 

- <b>-</b>	Α '		
Module	Full Bridge SCM5B38-31,-32,-35,-36,-37	Half Bridge SCM5B38-33,-34	
Input Range Input Bias Current Input Resistance	±10mV to ±100mV ±0.5nA	*	
Normal Power Off Overload	50MΩ 40kΩ 40kΩ	* * *	
Signal Input Protection Continuous Transient	240Vrms max ANSI/IEEE C37.90.1	*	
Excitation Output (-32, -34, -35, -37) Load Resistance Excitation Output (-31, -33, -36) Load Resistance Excitation Load Regulation Excitation Stability Half Bridge Voltage Level (-34) Half Bridge Voltage Level (-33) Isolated Excitation Protection Continuous	+10V ±3mV 300Ω to 10kΩ +3.333V ±2mV 100Ω to 10kΩ ±5ppm/mA ±15ppm/°C NA NA	* * * * +5V±1mV +1.667V±1mV	
Transient  CMV, Input to Output Continuous Transient  CMR (50 or 60Hz)	ANSI/IEEE C37.90.1 1500Vrms max ANSI/IEEE C37.90.1 160dB	* * *	
NMR `	95dB at 60Hz, 90dB at 50Hz	*	
Accuracy <sup>(2)</sup> Linearity Stability	±0.03% Span ±0.01% Span	*	
Input Offset Output Offset Gain	±1µV/°C ±20µV/°C ±25ppm of Reading/°C	* * *	
Noise Input, 0.1 to 10Hz Output, 100kHz	0.2μVrms 200μVrms	1µVrms	
Bandwidth, –3dB Response Time, 90% Span	4Hz 0.2s	*	
Output Range Output Resistance Output Protection Output Selection Time (to ±1mV of V <sub>Out</sub> ) Output Current Limit	See Ordering Information $50\Omega$ Continuous Short to Ground 6 $\mu$ s at $C_{load} = 0$ to 2000pF $\pm 8$ mA	* * * *	
Output Enable Control Max Logic "0" Min Logic "1" Max Logic "1" Input Current "0,1"	+0.8V +2.4V +36V 0.5μA	* * *	
Power Supply Voltage Power Supply Current	+5VDC ±5% 170mA Full Exc. Load, 70mA No Exc. Load	*	
Power Supply Sensitivity	±2µV/% RTI <sup>(3)</sup>	*	
Mechanical Dimensions (h)(w)(d)	2.28" x 2.26" x 0.60" (58mm x 57mm x 15mm)	*	
Environmental Operating Temperature Range Storage Temperature Range Relative Humidity Emissions EN61000-6-4 Radiated, Conducted Immunity EN61000-6-2 RF ESD, EFT	-40°C to +85°C -40°C to +85°C 0 to 95% Noncondensing ISM, Group 1 Class A ISM, Group 1 Performance A ±0.5% Span Error Performance B	*     *     *     *     *     *     *     *     *	
NOTES:			

- \*Contact factory or your local Dataforth sales office for maximum values.
- \* Same as -31, -32, -35, -36, -37 modules.
- (1) Strain element.
  (2) Includes linearity, hysteresis and repeatability.
- (3) RTI = Referenced to input.

## **Ordering Information**

Model	Type Bridge Input	Input Range	Excitation	Sens.	Output Range <sup>†</sup>
SCM5B38-31	Full	-10mV to +10mV	+3.333V	3mV/V	1, 2
SCM5B38-32	Full	-30mV to +30mV	+10.0V	3mV/V	1, 2
SCM5B38-33	Half	-10mV to +10mV	+3.333V	3mV/V	1, 2
SCM5B38-34	Half	-30mV to +30mV	+10.0V	3mV/V	1, 2
SCM5B38-35	Full	-20mV to +20mV	+10.0V	2mV/V	1, 2
SCM5B38-36	Full	- 33.3mV to +33.3mV	+3.333V	10mV/V	1, 2
SCM5B38-37	Full	-100mV to +100mV	+10.0V	10mV/V	1, 2

## †Output Ranges Available

Output Range	Part No. Suffix	Example
15V to +5V	NONE	SCM5B38-31
210V to +10V	D	SCM5B38-31D

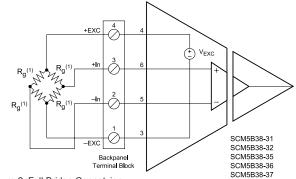


Figure 2: Full Bridge Connet ion

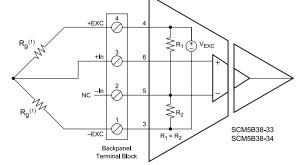


Figure 3: Half Bridge Connet ion

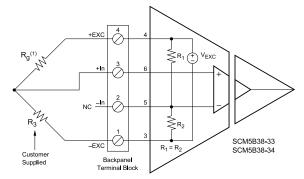


Figure 4: Quarter Bridge Connet ion